



# **89**Constant Voltage

#### **SPECIFICATIONS**

- 316L SS Pressure Sensor
- High Pressure
- ◆ 0 100mV Output
- Absolute and Sealed Gage

The 89 constant voltage is a small profile, media compatible, piezoresistive silicon pressure sensor packaged in a 316L stainless steel housing. The 89 constant voltage features 5/16-32 UNEF threads and can be welded in place. It can also be packaged in a variety of threaded fittings such as 1/4 and 1/8NPT, 1/4BSP as well as custom process fittings. Contact factory for threaded fitting options.

The 89 constant voltage is designed for high pressure OEM applications where compatibility with corrosive media is required. The sensing package utilizes silicon oil to transfer pressure from the 316L stainless steel diaphragm to the sensing element. A ceramic substrate is attached to the package that contains laser-trimmed resistors for temperature compensation and offset correction.

Please refer to the 89 uncompensated and compensated datasheets for more information on different features of the 89.

### **FEATURES**

- Threaded Process Fittings or O-Ring Mount
- ◆ -40°C to +125°C Operating Temperature Range
- ◆ ±0.25% Pressure Non Linearity
- Solid State Reliability

# **APPLICATIONS**

- Hydraulic Controls
- Process Control
- Pressure Calibrators
- Refrigeration/Compressors

### STANDARD RANGES

Range	psia	psis
0 to 1000	•	•
0 to 3000	•	•
0 to 5000	•	•
0 to 10K	•	•

### PERFORMANCE SPECIFICATIONS

PARAMETERS	. MIN	TYP	MAX	UNITS	NOTES
Full Scale Output Span	98	100	102	mV	1
Zero Pressure Output	-1.0		1.0	mV	
Pressure Non Linearity	-0.25		0.25	%Span	2
Pressure Hysteresis	-0.1	±0.05	0.1	%Span	
Input Resistance	5500	9000	12500	Ω	
Output Resistance	4000		6000	Ω	
Temperature Error – Span	-1.0	±0.05	1.0	%Span	3
Temperature Error – Zero	-1.0	±0.05	1.0	%Span	3
Thermal Hysteresis – Span	-0.25		0.25	%Span	3
Thermal Hysteresis – Zero	-0.25		0.25	%Span	3
Long Term Stability - Zero/Span		±0.1		%Span/yr	
Supply Voltage		10	14	V	
Output Load Resistance	5			ΜΩ	4
Insulation Resistance (50Vdc)	50			ΜΩ	5
Pressure Overload			3X	Rated	6
Pressure Burst			4X	Rated	7
Operating Temperature	-40		+125	ōC	8
Compensated Temperature Range	-20		+85	ōС	3
Storage Temperature	-50		+125	ōC	8

Media - Pressure Port

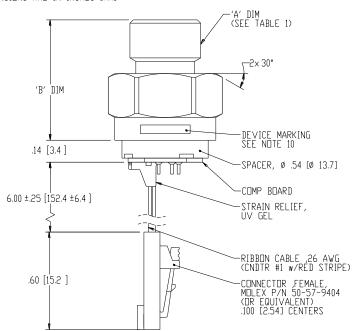
Liquids and Gases compatible with 316/316L Stainless Steel

#### Notes

- 1. Calculated at FSP, 3000psi, 5000psi and 10000psi parts are tested at 2500psi. Measured at vacuum for Absolute (A) and ambient for Sealed Gage (S).
- 2. Best fit straight line between 0 and FSP.
- 3. Over the compensated temperature range with respect to +25°C.
- 4. Load resistance to reduce measurement errors due to output loading.
- 5. Between case and sensing element.
- 6. 3X or 20,000psi, whichever is less.
- 7. 4X or 30,000psi, whichever is less. The maximum pressure that can be applied to a transducer without rupture of either the sensing element or transducer.
- 8. Maximum temperature range for this product with standard cable and connector is -20°C to +105°C.

### **DIMENSIONS**

DIMENSIONS ARE IN INCHES [mm]



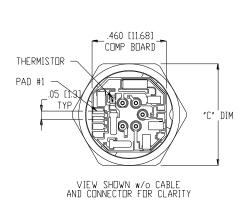
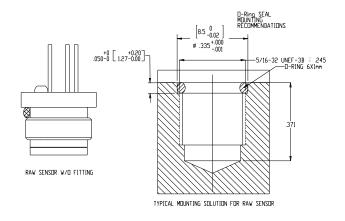
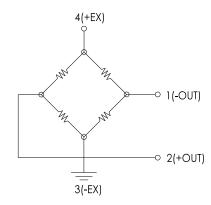


TABLE 1: FITTING DIMENSION					
FITTING TYPE	MEAS P/N	"A" DIM	"B" DIM	"C" DIM	
1	IC-D00364	1/4-18 NPT	.93[23.6]	7/8 [22.2] HEX	
2	IC-D00365	1/8-27 NPT	.91[23.1]	7/8 [22.2] HEX	
3	IC-D00366	7/16-20 UNF	.77[19.6]	7/8 [22.2] HEX	
4	IC-D00348	1/4-18 NPT	.82[20.8]	5/8 [15.9] HEX	
5	IC-D00367	1/4-19 BSP	.82[20.8]	3/4 [19.0] HEX	
8	IC-D00349	1/8-27 NPT	.71[18.0]	5/8 [15.9] HEX	
9	IC-D00368	1/4-19 BSP	.89[22.6]	7/8 [22.2] HEX	
O NO FITTING, CERAMIC DO NOT SOLDER ON PINS BUT ATTACHED TOGETHER FOR SHIPPING					
NOTE : FITTING TYPE "4" ASSEMBLY SHOWN ALL DIMS ARE FOR REFERENCE ONLY					



# **CONNECTIONS**



PAD /WIRE NO	FUNCTION
1	-OUT
2	+OUT
3	-EX
4	+EX

# **ORDERING INFORMATION**

